Delete a Student Record

You can delete a student record if:

- A student moves to a new school/district/state outside of his/her enrolled organization.
- The student has not signed in to start testing.

If a student is testing, you cannot delete the student record.

When you delete a student record, the system deletes the test and group assignment, and test administration registration.

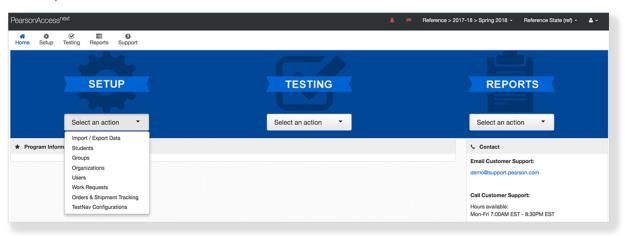
Prerequisites

You must reverse the:

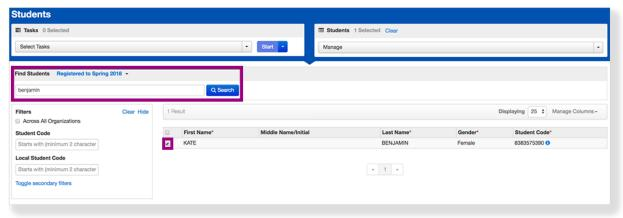
- Student test assignment.
- Group placement process.
- Student test administration registration process. See What's Next on the Register/Unregister a Student page.

Step-by-Step

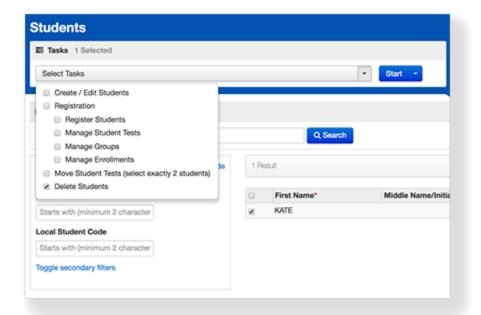
1. From Setup, select Students.



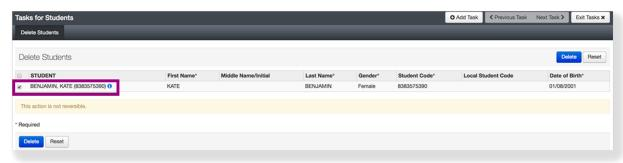
2. Type a student name into the search field, and click Search. Click the checkbox next to the student.



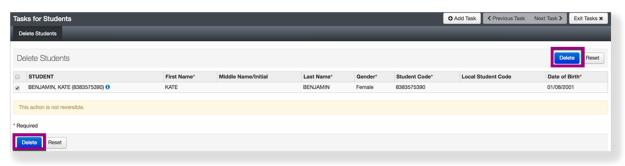
3. Click Select Tasks, select Delete Students, and click Start.



4. Click the checkbox next to the student record to confirm.



5. Click Delete.



Effects

After you delete a record, you cannot restore it.